



THE COLLECTION CONSISTS OF 11 DIFFERENT PIECES OF OUTDOOR FURNITURE. UNITED BY THEIR GRAPHICAL DETAILS AND CONSISTENT SETS OF LINES. A MODERN AND LIGHTWEIGHT SERIES OF FURNITURE IN DISTINCTIVE COLOURS THAT HAS BEEN DESIGNED TO BE LEFT OUTSIDE WITH ITS MATT AND RESISTANT POWDER COATED SURFACE. THE COMBINATION OF THE LIGHT AND RESISTANT ALUMINIUM AND THE COMFORT OF SOFT SHAPES MAKE THE RAY COLLECTION EASY TO PLACE INTO A WIDE RANGE OF PUBLIC AND PRIVATE SCENARIOS.

WITH INSPIRATION FROM OUTDOOR FURNITURE USED AT LOCAL TOWN SQUARES IN SOUTHERN FRANCE, THE DISTINCTIVE FEATURES OF THE SERIES ARE THE INCLINED LEGS, THE ROUNDED CORNERS AND THE GROOVES IN BOTH SEAT AND BACK. THE COMMON CHARACTERISTICS MAKE THE WHOLE SERIES CALM AND HARMONIOUS. IT WILL FIND ITS PLACE IN SMALL RESTAURANTS, LARGE PUBLIC SPACES AS WELL AS ON THE BALCONY AT HOME. EASY FOR YOU TO MOVE AROUND. EASY FOR YOU TO ENJOY.

DESIGNED BY FASTING AND ROLFF






THE ARMREST OF THE
CAFÉ ARMCHAIR HAS
BEEN DESIGNED WITH
THE EXACT DIMENSIONS
TO PROVIDE MAXIMUM
COMFORT AND SUPPORT.
THE SLEEK, INCLINED
LEGS FOLLOWS THE
LINES FROM THE ARMREST CREATING A SIMPLE
AND HARMONIOUS
EXPRESSION.




CHARACTERISED BY THE INCLINED LEGS AND GRAPHIC LINES.



RAY OF LIGHT

WITH THE OBLONG GROOVES IN THE SEAT AND BACKREST, RAY ALLOWS RAYS OF THE SUN TO SHINE THROUGH CREATING BEAUTIFUL SHADOWS ON THE GROUND BENEATH. THE ELEGANT DETAIL ADDS LIGHTNESS AND COHERENCE TO THE DESIGN AS THE DETAIL RECURS IN ALL ITEMS IN THE SERIES. MORE SO, THE GROOVES MAKE RAY IDEAL FOR SURVIVING OUTSIDE AS THEY ALLOW WIND TO PASS THROUGH AND RAIN TO DRAIN.







GATHER AROUND THE TABLE.
WITH ITS SOLID METAL CONSTRUCTION, THE WEIGHT OF
THE VARIOUS TABLES IN THE
SERIES ENSURES STABILITY
IN ALL KINDS OF WEATHER.
DESPITE OF THEIR STURDINESS,
THE TABLES DO NOT LOSE THEIR
ABILITY TO BE EASILY MOVED
AROUND IN NEW PLACES AND
IN DIFFERENT SET UPS.








DESIGNED TO BE LEFT OUTSIDE

THE LIGHTWEIGHT ALUMINIUM
CONSTRUCTION IS COVERED IN
JOTUN PRIMER WITH A LAYER OF
POWDER COATING TO ENSURE
HIGH RESISTANCE TO VARIOUS
WEATHER CONDITIONS RANGING
FROM HEAVY RAIN TO DIRECT
SUNLIGHT. ALL ITEMS IN THE RAY
SERIES HAS PASSED CORROSION
AND SALT SPRAY TESTS MAKING
THEM IDEAL FOR BOTH PRIVAT
AND PUBLIC SPACES. NO NEED
FOR CONCERNS. THE OUTDOOR
COLLECTION IS MADE FOR USE
- AND MADE TO BE LEFT OUTSIDE.







SAVE SPACE WHEN STORED.

UNDER EACH CHAIR SEAT IS A DISTANCE PIECE
WITH A RUBBER RING ATTACHED IN ORDER TO
CREATE THE RIGHT AMOUNT OF SPACE BETWEEN
EACH CHAIR MAKING IT EASY TO STACK, EASY TO
HANDLE AND EASY TO TAKE APART.



UTILISING THE DYNAMIC FROM TWO AGES OF FURNITURE

THE EXPERIENCE OF HENRIK ROLFF AND THE INNOVATIVE MIND OF RASMUS FASTING ARE COMBINED IN TIMELESS DESIGNS THAT ARE TO GUIDE US IN NEW DIRECTIONS. "WE EXERT OURSELVES. WE CREATE FURNITURE WITH CHARACTER AND QUALITY FOR THE PRESENT AND FUTURE GENERATIONS" SAYS RASMUS FASTING. THE COLLABORATION BETWEEN RASMUS FASTING AND HENRIK ROLFF STARTED TEN YEARS AGO WHEN FASTING STILL STUDIED AT THE SCHOOL OF ARCHITECTURE. THROUGH THE YEARS, THE STUDIO HAS DEVELOPED A WIDE RANGE OF FURNITURE FOR ACKNOWLEDGED BRANDS. WITH THE RAY OUTDOOR COLLECTION, FASTING AND ROLFF SHOW HOW FUNCTIONALITY AND AESTHETICS ARE UNITED IN A SIMPLE, MODERN AND THOROUGHLY CONSTRUCTED SERIES OF FURNITURE.





FORTY-FOUR

ELEVEN ITEMS. FOUR COLOURS. FORTY-FOUR PIECES
OF OUTDOOR FURNITURE. UNITED BY THEIR COMMON
CHARACTERISTICS AND GRAPHICAL LINES. A MODERN,
HARMONIOUS COLLECTION IN DISTINCTIVE COLOURS.



CAFÉ CHAIR



CAFÉ ARMCHAIR



DINING CHAIR



LOUNGE CHAIR



BENCH



LOUNGE TABLE



CAFÉ TABLE SQUARE



CAFÉ TABLE ROUND



DINING TABLE 140



DINING TABLE



DINING TABLE 220



